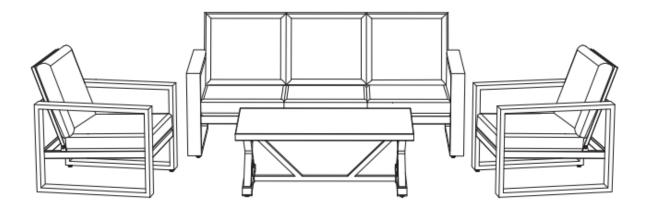


Assembly Instructions & User's Manual

for

Member's Mark Cahaba 4pc Deep Seating Set

Model Number: FZA10174ST Customer Assistance (spare/replacement parts): 1-888-690-9800 or Email: <u>cs@sunvillahome.com</u>



THIS ASSEMBLY MANUAL CONTAINS INPORTANT SAFETY INFORMATION. PLEASE READ AND KEEP FOR FUTURE REFERENCE.

Table of Contents

Quality Statement	3
mportant Safety Information	3
Before Assembly	3
Care & Use	3
Package Contents	4
Product Information	5
Components	5
lardware	6
ools	6
Step 1 – Step 11	6
Froubleshooting	9
Storage Instructions	9
Fechnical Data	9
Varranty Information	0

Quality Statement

Questions or Comments?

We would love to hear about your Member's Mark experience! Visit us at: samsclub.com/membersmarkhelp

Important Safety Information

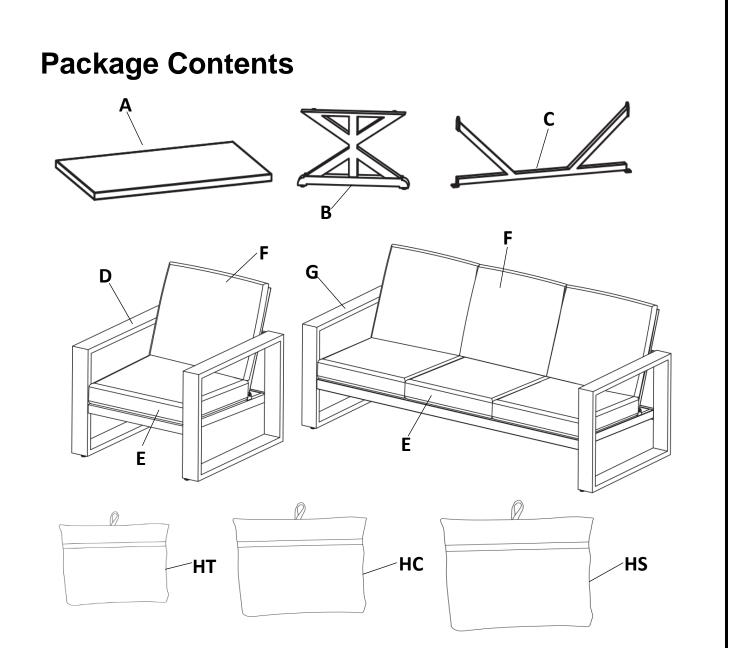
- Please read all instructions carefully before assembling this product.
- Where applicable, and for your safety, assembly by an adult is strongly recommended.
- Use only vendor-supplied hardware to assemble this item. Using unauthorized hardware could jeopardize the structural integrity of the item.
- Hardware may loosen overtime. Periodically check that all connections are tight.

Before Assembly

- Remove all parts and hardware from the box. Place all items on a carpeted or scratch-free work surface, as this will avoid damaging parts during assembly.
- The shipping box can provide an ideal work surface if none is available.
- Use the components and hardware lists below to identify, inventory and separate each of the hardware and components included.
- To avoid accidentally discarding small components or hardware, do not dispose of any packaging or contents of the shipping carton until assembly is complete.
- **DO NOT USE** power tools unless it is explicitly identified in this manual as required for use during assembly. Power tools can damage the fasteners, hardware and/or components.
- Do not fully tighten all fasteners / screws until all parts are in place. Failure to follow these instructions may cause the fasteners / screws to misalign during assembly.

Care & Use

- Use a soft, clean cloth that will not scratch the surface when cleaning.
- Dust often and use a vacuum cleaner crevice tool to clean between seams.
- Keep furniture at least 60cm/2ft from heat sources to avoid damage.



Component	Description	Quantity	Component	Description	Quantity
A	Table Top	1	F	Chair & Sofa Back Cushion	5
В	Table Leg	2	G	Sofa Frame	1
С	Connector	1	HT	Furniture Cover For Table	1
D	Chair Frame	2	HC	Furniture Cover For Chair	2
E	Chair & Sofa Seat Cushion	5	HS	Furniture Cover For Sofa	1

Product Information

Dimensions:

Table: 28.74"x48.03"x18.11" (73cm x122cm x 46cm)

Chair: 31.88"x33.46"x34.44" (81cm x 85cm x 87.5cm)

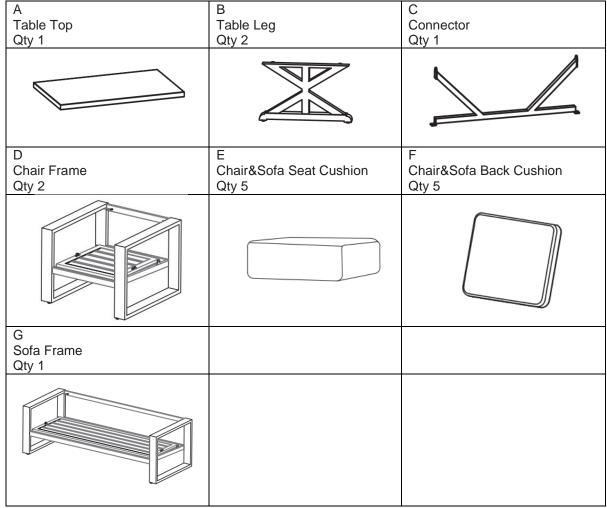
Sofa: 79.92"x33.46"x34.44" (203cm x 85cm x 87.5cm)

Weight Capacity:

Chair: Supports up to 250 lbs. (113.4kg.)

Sofa: 250lbs (113.4kg.) per each seat

Components



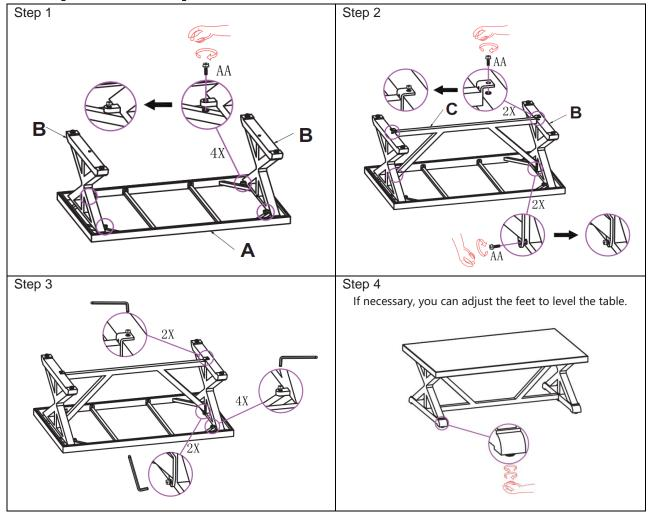
Hardware

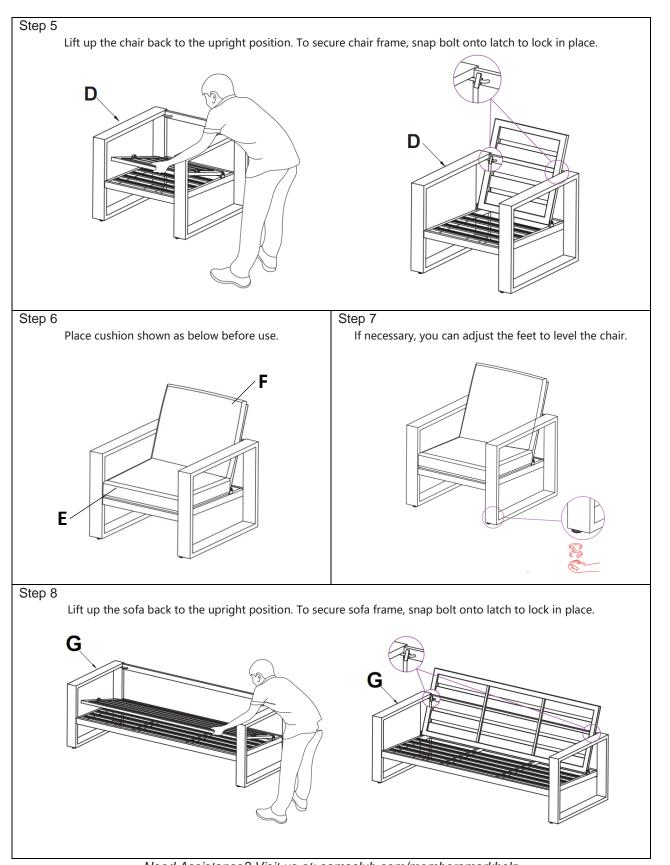
AA M6x20/φ12x1.6 Bolt Qty: 8

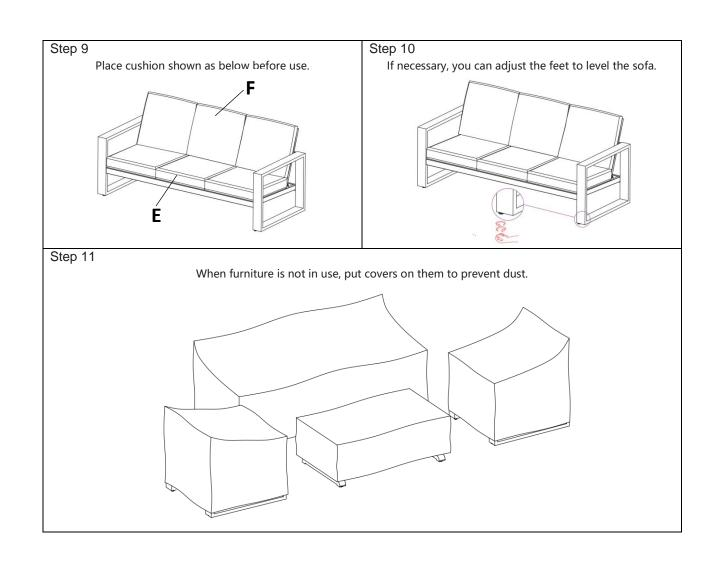
Tools

Hex Wrench (Included)

Step 1 – Step 11







Troubleshooting

Problem	Possible Cause	Prevention / Solution
Table is unstable	Hardware may loosen overtime.	Periodically check that all connections are tight.

Storage Instructions

1. Carefully place all components into shipping box and/or provided container tape it shut.

2. When not in use, please store your item in a cool, dry place away from sunlight.

3. Exposing your item to excessive heat or humidity may damage your item.

4. When furniture is not in use, put covers on them to prevent dust.

Technical Data

Aluminum: 6063 Furniture Cover: 180g(300D) domestic polyester, with PU coating Sunbrella Fabric: Acrylic

Warranty Information

This product component has a 3 years guarantee against defects in material and/or workmanship. If you have any questions regarding the warranty or spare / replacement parts, please call our toll-free number 1-888-690-9800 or email us at cs@sunvillahome.com

NOTE: Please consider recycling all applicable packaging material.

Distributed by Sam's West Inc. 2101 SE Simple Savings Dr. Bentonville, Arkansas 72716-0745

Made in China

